

# NEXT STEPS GUIDE

FOR HIGH SCHOOL

DUAL ENROLLMENT STUDENTS

# CONTENTS

Class Registration	page 3
Email Activation	page 4
STARS Login	page 5
STARS Menu	page 6
STARS Course Search	page 7
STARS Bill Payment	page 8
Western Online	page 9
Western Online Cont	page 10
Course Textbooks	page 11
Frequently Asked Questions	page 12
Contact Information	page 13

# CLASS REGISTRATION

Contact your academic advisor to register for classes:

- Miguel Huerta for Macomb area and Online students
  - Email: m-huerta2@wiu.edu

Schedule a virtual appointment with Miguel **here** 



- Curtis Williams for Quad Cities area students
  - Email: cm-williams11@wiu.edu
  - Schedule a virtual appointment with Curtis here.



Your academic advisor can assist you with questions about placement or prerequisite requirements, transferring courses, withdrawals, and more!

#### **EMAIL ACTIVATION**

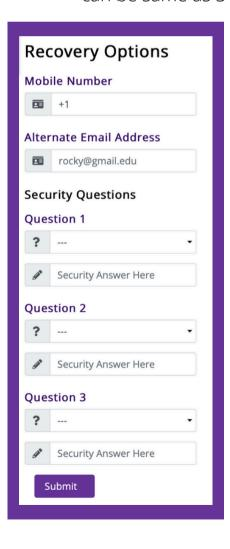
**1.)** Go to **wiu.edu/activate** and enter your:

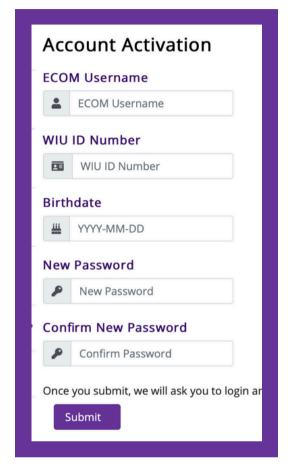
ECOM Username WIU ID number Birthdate in MMDDYYYY format

2.) Create a new password

Create a unique, easy to remember password

\*can be same as STARS





**3.)** Enter recovery options

Provide mobile number & alternate email

\*this allows you to reset your password
without assistance
Select security questions

\*Your ECOM username is used to access your WIU email (through Google) and Western Online (online portal for classes). You can visit my.wiu.edu to access these accounts.\*

# **STARS LOGIN**

**1.)** Go to wiu.edu/stars to login and enter your:

WIU ID number

Temporary STARS password: your birthdate in MMDDYYYY format

STARS Sign On		
STARS is closed for nightly maintenance from Midnight to 3 am (Central Time).		
New Students - If this is your first time on STARS, you may obtain your WIU ID Number and instructions for your initial password from your acceptance letter or the temporary ID card which was mailed to you upon acceptance.		
WIU ID Number: Forgot your WIU ID?  Password: Forgot your Password?		
Sign On		

2.) Create a new password

Must be 8 characters exactly

Include at least one letter and one number

STARS Change Password
WIU ID Number:
Current Password: Forgot your Password?
New Password:
Sign On

3.) Create security questions. Examples:

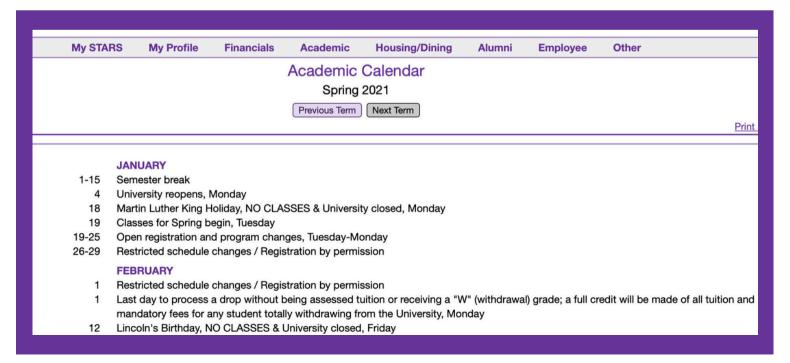
What is your lucky number?

What is the last name of your favorite teacher?

Security Questions and Answer	rs ————————————————————————————————————
Question 1:	
Answer 1:	
Question 2:	
Answer 2:	

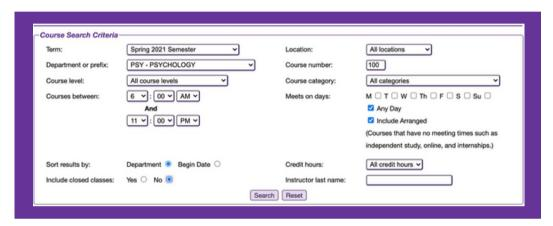
#### **STARS MENU**

- My STARS
  - Access the Academic Calendar
  - View STARS Instructions
- My Profile
  - Update student addresses
  - Add an additional student billing email
  - Manage parent and guest access
    - Use this if you want your parent to be able to access your STARS account information)
- Financials
  - View account summary
  - Pay account balance
  - Set up an automated payment plan
- Academic
  - Access class schedule & final grades
  - View/print unofficial transcript
  - Request official transcript



#### STARS COURSE SEARCH

- 1.) Select Course Search from the drop-down menu to look for classes.
- **2.)** Check the term you will register for (e.g. Fall 2022). Choose no for "Include closed classes."
  - For example, if you want to choose PSY 100 select Psychology for the department and enter 100 for the course number.



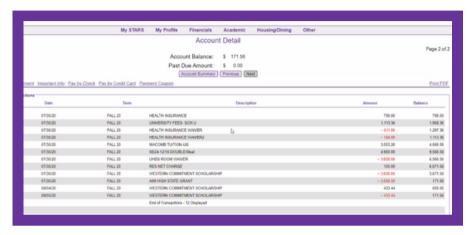
- **3.)** Click the search button to see available options for the class you entered. There may be multiple sections of a course.
  - Class formats might include completely online (no time on Zoom or in the classroom), face-to-face, and hybrid (face time and online).



- **4.)** Click on the course to see more info such as the description, textbook requirements, and how the class is being taught.
  - Pay close attention to the STAR number (the five-digit number to the left).
     You will need this number to register if you are putting your schedule together ahead of time using the Schedule Worksheet. Each course has a different number.

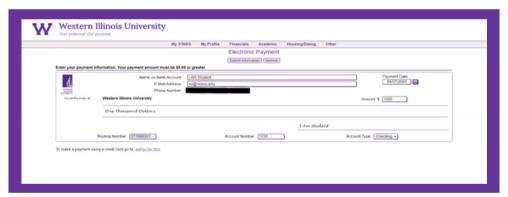
## STARS BILL PAYMENT

1.) Click on Account Detail under the Financials tab

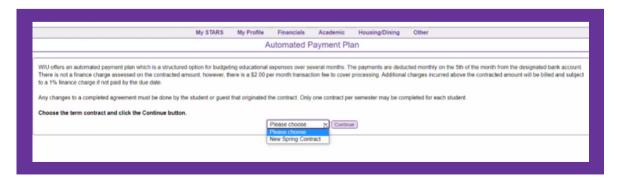


2.) To select Payment Method:

Pay by Check - enter bank account information & submit Pay by Credit Card - external website to enter credit card payment



**3.)** To set up Automated Payment Plan: click on the option under the Financials tab



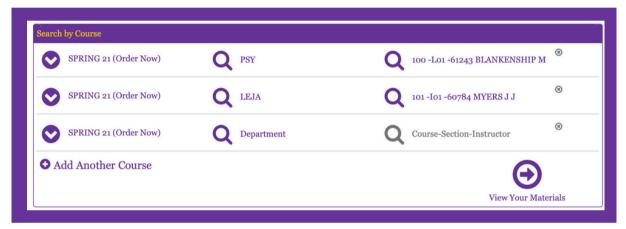
# **COURSE TEXTBOOKS**

- 1.) Go to wiu.edu/bookstore & select the menu bar
- 2.) Click on Order Textbooks under the Textbooks tab
- 3.) Search for textbook by Course info (on your STARS class schedule)

Term & Year

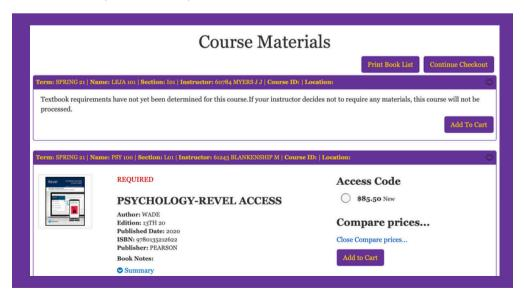
Department Abbreviation

Course-Section-Instructor



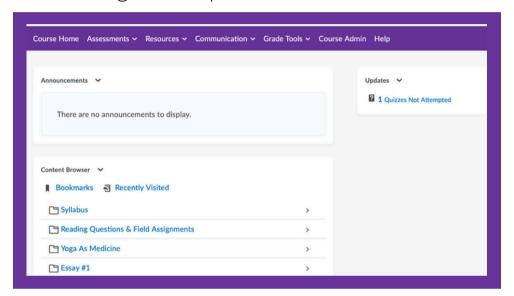
4.) Select View Your Materials

Some courses may not require a textbook You will see price comparisons for other websites

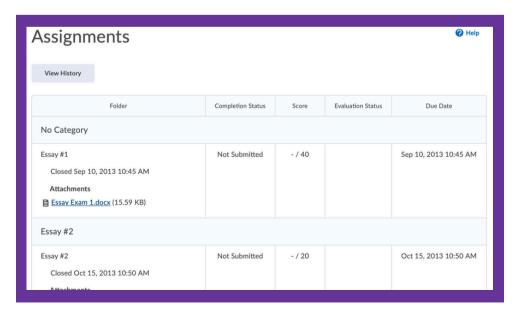


#### WESTERN ONLINE

- Course Home
  - Check announcements
  - View content browser
  - Receive assignment updates

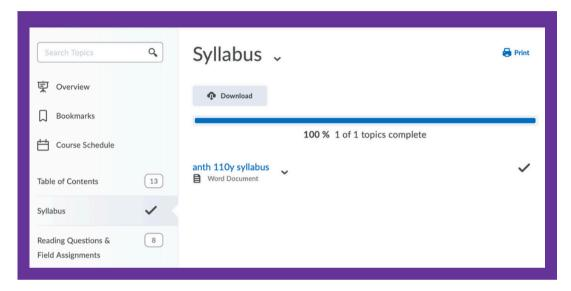


- Assessments
  - View/submit assignments
  - Access course quizzes

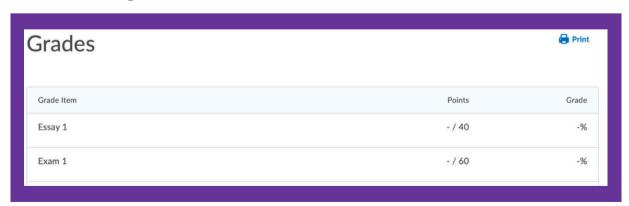


### WESTERN ONLINE

- Resources
  - See course checklist
  - Access course content



- Communication
  - View /create discussions posts
  - Access class chat
- Grade Tools
  - View a classlist
  - Check grades



# FREQUENTLY ASKED QUESTIONS

#### What will the cost be to take a class?

Your dual enrollment class will cost 1/3 of the normal tuition rate through a special automatic scholarship offered only to dual enrollment students. For Fall 2024 or Spring 2023, a 3-credit hour class will cost you around \$336.50 for the semester.

You will not be charged student fees, but you are responsible for the one-time \$15 transcript fee, any required course materials (textbooks, lab fees, access codes), and a \$20 parking permit (if you are taking an on-campus course).

#### When will I receive my student bill?

You will receive a bill in the mail and electronically a few weeks before the semester starts. Fall semester charges are due August 28th, spring semester charges are due January 28th, and summer semester charges are due June 28th.

#### How do I share my WIU grades with my high school?

You must complete a **Transcript Release form** and include your high school and counselor name. This authorizes WIU to release your academic transcript to your high school at the end of each term in which you are registered for classes as a high school dual enrollment student. This form is included with your dual enrollment acceptance letter and email.

#### I want to attend WIU after high school, what do I need to do?

Complete an <u>Admissions Update form</u> to be considered for admission after high school. On this form, you will include your admission type (freshman, transfer, or TAG), start term, and academic major. This form is included with your dual enrollment acceptance letter and email.

# CONTACT INFORMATION

#### UNDERGRADUATE ADMISSIONS

Cameron Ruiz Associate Director of Admissions for Recruitment Email: cr-ruiz@wiu.edu Phone: (309) 259-0005

#### **ACADEMIC ADVISING**

Miguel Huerta Macomb & Online Students

**Curtis Williams Ouad Cities Students** Email: m-huerta2@wiu.edu Email: cw-williams11@wiu.edu

#### **ADDITIONAL RESOURCES**

uTech Support Center (STARS & account help) Phone: (309) 298-8324 Email: sùppórt@wiu.edu

Billing & Receivables (payment information) Phone: (309) 298-1831 Email: billings@wiu.edu

Office of the Registrar (student records & transcripts) Phone: (309) 298-1891 Email: r-office@wiu.edu